

A partnership between

American Association of Neurological Surgeons American Academy of Orthopaedic Surgeons

American Spine Registry

Data Opportunities with the **American Spine Registry**

info@americanspineregistry.org

www.americanspineregistry.org

Our Speakers Today

- Darrel S. Brodke, MD, FAAOS
 ASR Executive Committee Member
 University of Utah
- David W. Polly, Jr., MD, FAAOS
 ASR Executive Committee Member
 University of Minnesota



Disclosures: Darrel S. Brodke, MD, FAAOS

- CTL Amedica: IP royalties; Paid consultant
- Orthofix, Inc.: Paid consultant



Disclosures: David W. Polly, Jr., MD, FAAOS

- Consultant
 - SI Bone
 - Globus
- Royalties
 - Springer Verlag
 - SI Bone
- Research Support
 - Mizuho OSI
 - Medtronic
 - AO Spine
- Professional Associations
 - Executive Committee, ASR
 - Board of Directors, SIMEG



Great Variability in Conditions and Treatment

- 'Spine' is lumped together as a single entity
- Great heterogeneity in
 - Pathology
 - Patient health status
 - Treatment options
 - Surgical technique
- How to measure quality?
 - Initial efforts antibiotic prophylaxis, surgical site confirmation, infection rates.....



A Partnership Based on the Need for Spine Data

- Degenerative spine disease is one of the most prevalent and costly disease states worldwide
 - LBP is the most common cause of work-related disability in the U.S.
 - In the U.S. alone, the total direct costs for spine care exceed \$100 billion annually
- Utilization of common spine procedures has increased 150-600% over the last decade
 - Lumbar spinal fusion surgeries, which range from \$60,000 to
 \$110,000 per procedure, have significantly increased in frequency
- Various estimates suggest that between 10 and 25% of spine care (diagnostic and therapeutic) is unnecessary and/or ineffective



A Need for Spine Data



CMS: We need data that reflects spine care in standard clinical practice.



October 2007



A Need for Spine Data

Increased use of PROs

Improved study quality (SPORT)

Quality Outcomes Database (QOD)

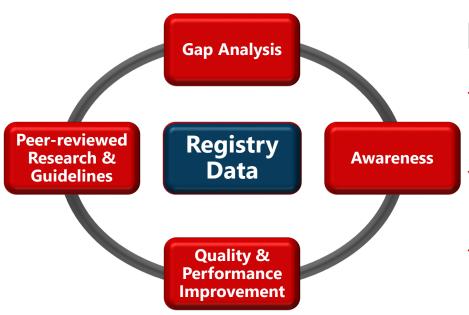


A Need for Spine Data QOD Contribution Registry Effort Goals

- Registry platform available across Neurosurgery (Ortho)
- ✓ Standardized collection of PROs.
- ✓ Improved diagnostic delineation
- Facilitate national registry-driven quality improvement programs
- ✓ Support novel scientific *research*



The Core Strategy



Registry Effort Goals

- ✓ Collect unique clinical information demonstrating real-world practice
- Enable performance measurement by physicians for physicians
- ✓ Facilitate national registry-driven quality improvement programs
- ✓ Support novel scientific research



A Need for Spine Data

Potential for AANS/AAOS collaboration

Spine Surgery: 50% Ortho/50% Neuro

Complimentary resources



A Need for Spine Data





A Shared Quality Vision

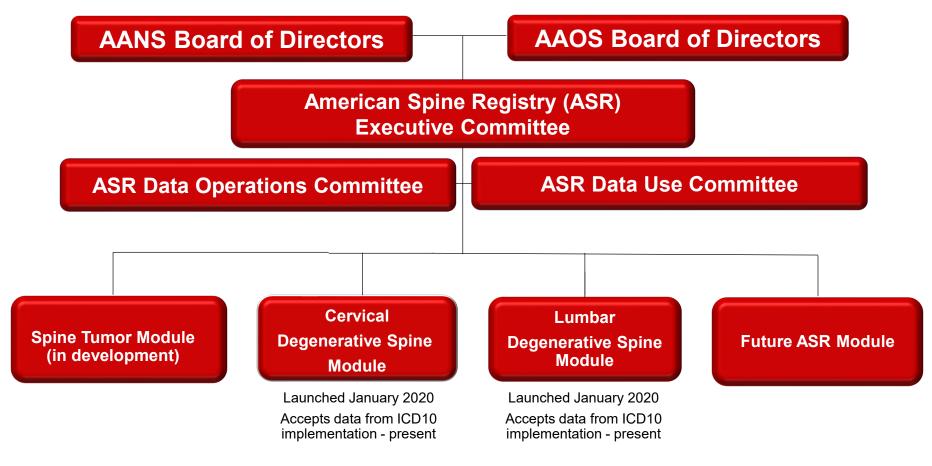


Registries

- component of a larger quality vision for spine care
- provide data to inform AANS & AAOS guidelines and test performance measures
- provide feedback to providers to continuously improve their practice and healthcare outcomes
- allow AANS & AAOS to define what quality means in a value-based system
- reduce the reporting burdens on physicians
- help inform gaps in knowledge or areas for further education



ASR Governance & Development



Over 200 sites already participating since Jan 2020 launch



ASR Clinical Data Elements

Two Modules Available: Cervical & Lumbar

Demographics

Patient

- Name (Last, First)
- Date of Birth
- Social Security Number
- Diagnosis (ICD-10)*
- Gender
- Race/Ethnicity
- Comorbidities (ICD-10)
- COVID-19 as prior diagnosis
- Height + Weight/Body Mass Index

Site of Service

Name and Address (TIN/NPI)

Surgeon

Name (NPI)

Procedure

- Type (ICD-10, CPT)*
- Date of Surgery
- Spinal Approach
- Implants and Grafts (manufacturer/lot#, UDI)
- Length of Stay
- American Society of Anesthesiologists Score
- Anticoagulation

Post-Operative/Complications

- Operative and Post-operative Complications
- Secondary Surgical Procedures

*Vanguard sites utilize an operative form for additional procedural & diagnosis detail



ASR PRO Data Elements

Patient-reported Outcomes*

Recommended

- PROMIS-10 Global **or** VR-12
- PROMIS Physical Function *or* Oswestry Disability Index (ODI) 2.1/Neck Disability Index (NDI)
 Numeric Rating Scale (NRS)

Additional Options AcceptedPROMIS CAT, PROMIS-29

- PROMIS Emotional Distress Depression
- PROMIS Emotional Distress Anxiety
- PROMIS Pain Interference
- EQ-5D

*Vanguard sites pursue longer PROMs post-operative follow-up (min 1 year) compared to standard sites (min 90 days)

*Sites can utilize their existing PROMs collection mechanism or utilize ASR's no cost PROM tool





A partnership between American Association of Neurological Surgeons American Academy of Orthopaedic Surgeons 9400 West Higgins Road Rosemont, IL 60018-4975

847-292-0530 | ASR@aaos.org www.AmericanSpineRegistry.org

Primary Symptoms (Check ALL that apply)					
Back Pain □		Cauda equina	a 🗆		
Leg Pain □ Right □ Left □ Both		Motor weakn	Motor weakness □ Right □ Left □ Both		
Neurogenic Claudication □					
Neural Compression (Check ALL that apply)					
None □	Foraminal 🗆 I	Right □ Left □	Both		
Central □	Lateral recess □ Right □ Left □ Both				
Recurrent compression	Far Lateral □ Right □ Left □ Both				
Structural Pathology (Check ALL that apply)					
None □	Pseudarthrosi	s 🗆	Kyphosis / I	Flatback □	
Disc Herniation □	Scoliosis		Fracture		
Stenosis □	Adjacent Segr	ment 🗆	Tumor □		
Disc space collapse	Spondylolisthe	esis/Instability D	Infection □		
Approach	Anterior/Oblig	ue □ Tra	anspsoas 🗆	Posterior □	
••	Antenon/Obliqu		пізрабаз ш	POSCETIOI LI	
Minimally Invasive	Tubular 🗆	Endoscopic	Mini-Open □	Percutaneous screw □	
Supplemental Technique	Microscope	Naviga	ited 🗆	Robotic	
This is part of a multi-stage procedure □					

Level	Decompression	Implants	Fusion	Revision Status
L1	Corpectomy	Screw □		
L1-L2	Foraminotomy □ Laminectomy □ Discectomy □	Cage □ Plate □ Other □, sp	PLF ALIF LLIF Facet/Lamina	Revision Decompression Revision Instrumentation Revision Fusion
L2	Corpectomy □	Screw □		
L2-L3	Foraminotomy □ Laminectomy □ Discectomy □	Cage □ Plate □ Other □, sp	PLF TLIF ALIF LLIF Facet/Lamina	Revision Decompression Revision Instrumentation Revision Fusion
L3	Corpectomy □	Screw □		
L3-L4	Foraminotomy □ Laminectomy □ Discectomy □	Cage □ Plate □ Other □, sp	PLF TLIF ALIF LLIF Facet/Lamina	Revision Decompression Revision Instrumentation Revision Fusion
L4	Corpectomy □	Screw □		
L4-L5	Foraminotomy □ Laminectomy □ Discectomy □	Cage □ Plate □ Other □, sp	PLF TLIF ALIF LLIF Facet/Lamina	Revision Decompression Revision Instrumentation Revision Fusion
L5	Corpectomy □	Screw □		
L5-S1	Foraminotomy □ Laminectomy □ Discectomy □	Cage □ Plate □ Other □, sp	PLF ALIF LLIF Facet/Lamina	Revision Decompression Revision Instrumentation Revision Fusion
S1	Corpectomy □	Screw □		
Pelvis	S2AI □		Iliac Bolts □	Revision Instrumentation Revision Fusion

Graft Material	Iliac Crest I Cancellous BMP		Structural A	Allograft □	Bone Marrow Aspirate □ DBM □ Other □, specify
Neuromonitoring	None □	EMG □	MEP 🗆	SSE	20
Complications	None □ Neurologic	Duroto Other	my □ □, specify	Implant-re	elated 🗆

ASR Operative Forms

- Optional operative forms used to capture information found in the brief op notes in discrete form
- Completed by the circulating nurse or surgeon during closure to populate op note and registry needs
- Being updated to populate as a smartform that contributes data to multiple areas
- Data will inform coding, valuation and advocacy in spine care by providing more detail than currently captured via CPT / ICD coding

2021 Data Specifications: Expanded Data Collection Capabilities

- The 2021 ASR Data Specifications and Data Dictionaries are now available for download in the Tools & Resources tab in RegistryInsights[®].
- ASR will continue to support the older versions of the data specifications, allowing sites time to implement changes before "sunsetting" the oldest version in six months.
- All additions and updates are documented in the "Change Control" tab for reference.



Integration of Medicare Data

- Access to Medicare claims inclusive of inpatient (148 data elements), outpatient (122 data elements) & National Death Index
- Linked by full identifiers for longitudinal tracking
- 2012-2019 Medicare data for all patients represented in Registry with quarterly updates
 - Medicare files ~ 1 year delayed
 - National Death Index ~ 2 years delayed
 - National Inpatient Sample (NIS) integrated as reference data for representative analyses
 - NPPES dataset incorporated for NPI validation
- Access to custom reports that compare their site to the national Annual Report analyses, show migration trends, etc.



RegistryInsights® Dashboards



On-demand practice specific dashboards



Compare your practice to national performance benchmarks



Unlimited surgeon accounts with access to system, site, and surgeon level dashboards





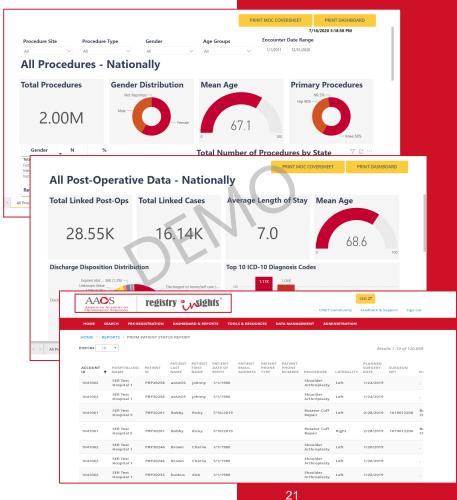
Clinical Management

Surgeon Users

- View their procedural, post-operative and PROM data
- National benchmarks for comparison measures
- Request custom reports
- Submit data for quality initiatives (e.g., ABOS MOC, QPP, BPCI-A)

PROM Management

- Pre-register patients for PROM protocols
- Select PROM assessments to be delivered via email
- Utilize platform in kiosk mode in clinic
- Monitor completion, linked PROMs, and patients reaching MCID





The Value of Data

ASR is primarily a Quality Improvement effort

- Sites access and export their own data via the portal
- > ASR serves as a **backbone** for advanced research efforts
- Sites (other partners) request ASR analysis of their data
- Access is tiered based on site contribution
- ASR may undertake internal Registry driven projects



Delivering Value for AANS & AAOS Spine Surgeons



On-demand practice and surgeon specific dashboards



Comparison to national performance benchmarks



Monitor longitudinal patient outcomes (Medicare data)



Maintenance of Certification credit (ABOS and ABNS)



Qualify for national distinction programs (Aetna, AAAHC, Blue Distinction, DNV, TJC)



CMS quality improvement programs (MIPS & BPCI-A)



Improve the value of care delivered to patients



ACSS Performance Measures

Measure Name	Description	Denominator	Numerator
Surgical Site Infection Rates	Patients with a post- operative surgical site infection identified within 90 days after the primary procedure.	All primary cervical and lumbar degenerative spine cases submitted to ASR.	Spine cases with documented surgical site infection within 90 days of the primary procedure.
New Neurological Deficits	Patients with new neurological deficits present within 90 days after the primary procedure.	All primary cervical and lumbar degenerative spine cases submitted to ASR.	Spine cases with new unexpected neurologic deficit with focus motor strength that is a 3/5 or worse.
Unplanned Return Visit to the OR	Patients who had an unplanned return to the OR within 90 days of the primary procedure.	All primary cervical and lumbar degenerative spine cases submitted to ASR that are not multi-stage procedures.	Spine cases that are not multi-stage procedures, with unplanned return visits to the operating room.

ACSS Performance Measures, continued

Measure Name	Description
	Proportion of patients submitted to ASR who completed the general health and spine specific functional status assessments: 90 days prior to surgery and 90 days post-operatively.
Pre-operative and	
Post-operative	ASR accepts the following assessments:
Patient Reported	General Health Assessments: PROMIS-10, VR-12, PROMIS Physical
Outcomes (PROs)	Function, PROMIS-CAT, PROMIS-29, PROMIS Pain Interference, PROMIS
	Emotional Distress - Depression, PROMIS Emotional Distress - Anxiety,
	EQ-5D
	Spine Specific Functional Assessments: ODI, NDI, Numeric Rating Scale



ASR Progress

ASR is a work in progress: Areas of Strong Early Achievement

- Engagement with Regulators and Payers
- Buy-in from major Health Systems
- Capability to collect granular data at scale



ASR Progress

ASR is a work in progress: Challenges of Spine Registry Development

- Complexity of Spine Data at all levels
- Need for focused IT involvement to build data feed
- We don't know what we don't know



